

agent. An osmotic gradient must be created between the peritoneal membrane and the dialysis solution in order for ultrafiltration to occur. The hypertonic concentration of glucose in DELFLEX solutions exert an osmotic pressure across the peritoneal membrane resulting in transcapillary ultrafiltration. Like other peritoneal dialysis solutions, DELFLEX solutions contain electrolytes to facilitate the correction of acidbase and electrolyte abnormalities. DELFLEX solutions contain a buffer, lactate, to help normalize acid-base abnormalities.

12.3 Pharmacokinetics

Absorption

Glucose can be rapidly absorbed from the peritoneal cavity by diffusion and appears quickly in the circulation due to the high glucose concentration gradient between DELFLEX solutions compared to blood capillary glucose level. Absorption per unit time will be the highest at the start of an exchange and decreases over time. The rate of glucose absorption will be dependent upon the transport characteristics of the patient's peritoneal membrane as determined by a peritoneal equilibration test (PET). Glucose absorption will also depend upon the concentration of glucose used for the exchange and the length of the dwell. Transport of other molecules will be dependent upon the molecular size of the solute, the concentration gradient, and the effective peritoneal surface area as determined by the PET.

Metabolism and Elimination

Glucose is metabolized by normal cellular pathways (i.e., glycolysis). Metabolism of lactate occurs in the liver and results in the generation of the bicarbonate. Glucose not absorbed during PD exchange procedure is removed by drainage of the PD solution from the peritoneal cavity.

Drug Interaction Studies

Antibiotics

No formal clinical drug interaction studies have been performed. In vitro studies of the following medications have demonstrated stability with DELFLEX solutions: cefazolin, ceftazidime, gentamicin, and vancomycin.

NONCLINICAL TOXICOLOGY

13.1 Carcinogenesis, Mutagenesis, Impairment of Fertility

Long term animal studies with DELFLEX peritoneal dialysis solutions have not been performed to evaluate the carcinogenic potential, mutagenic potential or effect on fertility.

HOW SUPPLIED/STORAGE AND HANDLING

DELFLEX peritoneal dialysis solutions are available in the sizes and formulations shown in Table 1 [see Dosage Forms and Strengths (3)].

Table 3. DELFLEX peritoneal dialysis NDC designations

		P۱	/C	Biofine®					
	2L	3L	5L	6L	3L	5L	6L		
Standard 1.5% Dextrose			49230- 188-50	49230- 188-60		49230- 188-52	49230- 188-62		
Standard 2.5% Dextrose			49230- 191-50	49230- 191-60		49230- 191-52	49230- 191-62		
Low Mg/Low Ca 1.5% Dextrose	49230- 206-20	49230- 206-30	49230- 206-50	49230- 206-60	49230- 206-32	49230- 206-52	49230- 206-62		
Low Mg/Low Ca 2.5% Dextrose	49230- 209-23	49230- 209-30	49230- 209-50	49230- 209-60	49230- 209-32	49230- 209-52	49230- 209-62		
Low Mg/Low Ca 4.25% Dextrose	49230- 212-23	49230- 212-30	49230- 212-50	49230- 212-60	49230- 212-32	49230- 212-52	49230- 212-62		

Magnesium (Mg): Calcium (Ca)

Store at 20°C to 25°C (68°F to 77°F); excursions permitted between 15°C and 30°C (between 59°F and 86°F). See USP Controlled Room Temperature. Brief exposure to temperatures up to 40°C (104°F) may be tolerated provided the mean kinetic temperature does not exceed 25°C (77°F); however, such exposure should be minimized.

Keep DELFLEX and all medicines out of the reach of children.

PATIENT COUNSELING INFORMATION

Aseptic technique must be used throughout the procedure and at its termination in order to reduce the possibility of infection.

The solution bag should remain in the carton and the overwrap intact until time of use

Use only after checking for strength, clarity, amount, leaks, and expiration date.


Advise patients that DELFLEX peritoneal dialysis solution should not be heated in a microwave oven.

Care should be taken to ensure that there is not any leakage around the catheter, since if not controlled, the leakage can create edema from subcutaneous infiltration of the dialysis solution. The leakage will also create an inaccurate fluid balance measurement. If any leakage is identified, advise the patient not to proceed with infusion and notify your



Fresenius Medical Care North America 920 Winter Street Waltham, MA 02451 1-800-323-5188

© 2020, 2022 Fresenius Medical Care. All Rights Reserved. Fresenius Medical Care, triangle logo, DELFLEX, Safe-Lock, Biofine are trademarks of Fresenius Medical Care Holding, Inc. or its affiliated companies.



Prescribing Information

No Latex

HIGHLIGHTS OF PRESCRIBING INFORMATION

These highlights do not include all the information needed to use DELFLEX® safely and effectively. See full prescribing information for DELFLEX®

DELFLEX (dextrose) peritoneal dialysis solution Initial U.S. Approval: 1984

DELFLEX Low Magnesium, Low Calcium (dextrose) peritoneal dialysis solution

Initial U.S. Approval: 1992

-----INDICATIONS AND USAGE-----

For treatment of chronic kidney failure. (1)

-----DOSAGE AND ADMINISTRATION-----

For intraperitoneal dialysis only. (2)

---- DOSAGE FORMS AND STRENGTHS -----

DELFLEX solutions are available in multiple compositions, calculated osmolarity, pH, and ionic concentrations. See full prescribing information for detailed descriptions of each formulation. (3, 11)

-----CONTRAINDICATIONS

None

-----WARNINGS AND PRECAUTIONS -----

· Monitor patient for electrolyte, fluid, and nutrition

imbalances. (5.1)

- Encapsulating Peritoneal Sclerosis (EPS) (5.2)
- Peritonitis: Initiate appropriate antimicrobial therapy (5.2)
- Monitor for Lactic Acidosis in patients at risk. (5.3)

------ADVERSE REACTIONS------

Adverse reactions may include peritonitis, catheter site infection, electrolyte and fluid imbalances, hypovolemia, hypervolemia, hypertension, disequilibrium syndrome, muscle cramping, abdominal pain, abdominal distension, and abdominal discomfort.

To report SUSPECTED ADVERSE REACTIONS, contact Fresenius Medical Care North America at 1-800-323-5188 or FDA at 1-800-FDA-1088 or www.fda.gov/medwatch.

See 17 for PATIENT COUNSELING INFORMATION

Revised: 03/2023

FULL PRESCRIBING INFORMATION: CONTENTS*

- 1. INDICATIONS AND USAGE
- 2. DOSAGE AND ADMINISTRATION
- 2.1 Basic Dosing Information
- 2.2 Administration Instructions 2.3 Compatible Medications
- 3. DOSAGE FORMS AND STRENGTHS
- 4. CONTRAINDICATIONS
- 5. WARNINGS AND PRECAUTIONS
 - 5.1 Electrolyte, Fluid, and Nutrition Imbalance
 - 5.2 Peritonitis and Encapsulating Peritoneal Sclerosis
 - 5.3 Lactic Acidosis
- 5.4 Over Infusion
- 6. ADVERSE REACTIONS
- 8. USE IN SPECIFIC POPULATIONS

- 8.1 Pregnancy
- 8.2 Lactation
- 8.4 Pediatric Use
- 11. DESCRIPTION
- 12.CLINICAL PHARMACOLOGY
 - 12.1 Mechanism of Action 12.3 Pharmacokinetics

13. NONCLINICAL TOXICOLOGY

13.1 Carcinogenesis, Mutagenesis, Impairment of Fertility

16.HOW SUPPLIED/STORAGE AND HANDLING 17. PATIENT COUNSELING INFORMATION

*Sections or subsections omitted from the full prescribing

information are not listed.





FULL PRESCRIBING INFORMATION

INDICATIONS AND USAGE

DELFLEX® is indicated in the treatment of chronic kidney failure in patients being maintained on peritoneal dialysis.

DOSAGE AND ADMINISTRATION

2.1 Basic Dosing Information

DELFLEX® is intended for intraperitoneal administration only. Not for intravenous or intra-arterial administration.

The mode of therapy, frequency of treatment, formulation, exchange volume, duration of dwell, and length of dialysis should be selected by the physician responsible for the treatment of the individual patient.

Utilize the peritoneal dialysis solution with lowest level of osmolarity consistent with the fluid removal requirements for that exchange.

Do not store solutions containing additives.

2.2 Administration Instructions

Parenteral drug products should be inspected visually for particulate matter and discoloration prior to administration whenever solution and container

Do not heat in a microwave oven.

Get Ready

- Clean work surface.
- Gather supplies:
 - DELFLÉX peritoneal dialvsis bag(s).
 - Prescribed medication(s), if ordered by your healthcare provider.
 - Mask

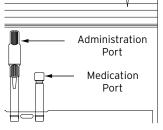
3.





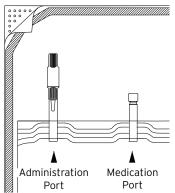
edge down the length of the inner bag to open.

PVC



Wipe away any moisture from the solution bags. Some opacity may be observed in the plastic of the bag and/or tubing and is due to moisture absorption during the sterilization process. This is normal and does not affect the solution quality or safety. The opacity will diminish gradually.

Tear the overwrap from the slit Locate pull tabs on overwrap. Grasping one tab in each hand. pull outward, down the length of the inner bag to open.



Wipe away any moisture from

Inspect DELFLEX Solution Bag:

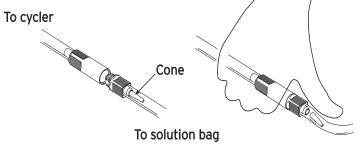
- 4. After removing the overwrap, check your DELFLEX solution bag(s) for strength, clarity, amount, leaks, and expiration date. Do not use DELFLEX solution if leaks are found, the solution bag is damaged, and/or the solution is cloudy or discolored, or the product is expired. Color may vary from clear to slightly yellow but does not affect efficacy and may be used.
- Visually check that the solution bag tubing is free from kinks. If kinks are present, straighten tubing to allow the solution to flow freely.

Note: Retain DELFLEX peritoneal dialysis bag sample for manufacturer evaluation and notify your healthcare provider if any of the above defects are found.

Note: DELFLEX peritoneal dialysis solutions utilize the Safe-Lock® Connection System. This unique system consists of two Safe-Lock connectors, one located on the administration port of the bag, and the mating connector is located on the cycler set. The Safe-Lock connectors

were designed to reduce the potential risk of touch contamination of the internal connection components.

- 6. Put on mask. Wash your hands.
- If you will be adding medication(s):
 - · Clean hands (as per facility's protocol)
 - Clean the medication port as instructed by your healthcare provider.
 - Add the medicine(s).
 - Turn the bag upside down several times to mix the medicine(s).
- To connect the bag(s) to the cycler set, unscrew the protective caps of the administration port and the cycler set solution line connector. Secure these two connectors with a twisting motion to lock in place, so that the cycler set connector is seated over the administration port O-ring to assure a firm and tight fit.
- 9. After completing Step 8, wait for the cycler prompt to break the administration port cone and initiate solution flow. Do this by placing the thumb firmly on the tube over the cone and pressing towards the outer wall of the tube and away from the bag.



- 10. Perform your treatment as prescribed
- 11. At the end of your treatment, throw away the fluid and used set as instructed by your healthcare provider. In case of cloudiness, save the fluid and the used set and immediately contact your healthcare provider. Dispose of your empty solution bag according to your local recyling program. Empty solution bags may not be recyclable in your area.

2.3 Compatible Medications

Compatible medications can be added via the medication port [see Dosage and Administration (2.2)]. The following medications have demonstrated stability with DELFLEX solutions: cefazolin, ceftazidime, gentamicin, and vancomycin [see Clinical Pharmacology (12.3)].

DOSAGE FORMS AND STRENGTHS 3.

DELFLEX peritoneal dialysis solutions are available in single-dose flexible bags comprised of either polyvinyl chloride (PVC), or a proprietary blend of polyolefins called Biofine®. All DELFLEX peritoneal dialysis solutions have overfills declared on the bag label.

DELFLEX peritoneal dialysis solutions are available in the sizes and formulations shown in Table 1.

Table 1. DELFLEX peritoneal		PVC				Biofine®			
dialysis solution sizes and formulations	2L	3L	5L	6L	3L	5L X X X X	6L		
DELFLEX Standard with 1.5% Dextrose			Х	Х		Х	Х		
DELFLEX Standard with 2.5% Dextrose			Χ	Х		Х	Х		
DELFLEX Low Magnesium, Low Calcium with 1.5% Dextrose	Χ	Х	Х	Х	Х	Х	Х		
DELFLEX Low Magnesium, Low Calcium with 2.5% Dextrose	Х	Х	Х	Х	Х	Х	Х		
DELFLEX Low Magnesium, Low Calcium with 4.25% Dextrose	Χ	Χ	Χ	Х	Х	Χ	Х		

CONTRAINDICATIONS 4.

None.

WARNINGS AND PRECAUTIONS 5.

5.1 Electrolyte, Fluid and Nutrition Imbalances

Peritoneal dialysis may affect a patient's protein, water-soluble vitamin, potassium, sodium, chloride, bicarbonate, and magnesium levels and volume

Table 2. Composition, calculated osmolari	ty,
pH and ionic concentration	_

Table 2. Composition, calculated osmolarity,		Cor	nposition/	100mL		oL/L)		Ionic Concentration (mEq/L)				
pH and ionic concentration	Dextrose Hydrous, USP (C ₆ H ₁₂ O ₆ •H ₂ O)	Sodium Chloride, USP (NaCl)	Sodium Lactate (C3H5NaO3)	Calcium Chloride, USP (CaCl ₂ •2H ₂ O)	Magnesium Chloride, USP (MgCl2•6H2O)	Total Osmolarity (mOsmo (calc)	pH (5.0 - 6.0)	Sodium	Calcium	Magnesium	Chloride	Lactate
DELFLEX Standard with 1.5% Dextrose	1.5 g	567 mg	392 mg	25.7 mg	15.2 mg	347	5.5	132	3.5	1.5	102	35
DELFLEX Standard with 2.5% Dextrose	2.5 g	567 mg	392 mg	25.7 mg	15.2 mg	398	5.5	132	3.5	1.5	102	35
DELFLEX Low Magnesium, Low Calcium with 1.5% Dextrose	1.5 g	538 mg	448 mg	18.4 mg	5.08 mg	344	5.5	132	2.5	0.5	95	40
DELFLEX Low Magnesium, Low Calcium with 2.5% Dextrose	2.5 g	538 mg	448 mg	18.4 mg	5.08 mg	394	5.5	132	2.5	0.5	95	40
DELFLEX Low Magnesium, Low Calcium with 4.25% Dextrose	4.25g	538 mg	448 mg	18.4 mg	5.08 mg	483	5.5	132	2.5	0.5	95	40

status. Monitor electrolytes and blood chemistry periodically and take appropriate clinical action.

Potassium is omitted from DELFLEX solutions because dialysis may be performed to correct hyperkalemia. In situations where there is a normal serum potassium level or hypokalemia, the addition of potassium chloride (up to a concentration of 4 mEg/L) may be indicated to prevent severe hypokalemia.

To avoid the risk of severe dehydration or hypovolemia and to minimize the loss of protein, it is advisable to select the peritoneal dialysis solution with lowest level of osmolarity consistent with the fluid removal requirements for

Significant loss of protein, amino acids and water-soluble vitamins may occur during peritoneal dialysis. Replacement therapy should be provided

5.2 Peritonitis and Encapsulating Peritoneal Sclerosis

Infectious and aseptic peritonitis has been associated with peritoneal dialysis therapy. Following DELFLEX use, inspect the drained fluid for the presence of fibrin or cloudiness, which may indicate the presence of peritonitis. Improper clamping or priming sequence may result in infusion of air into the peritoneal cavity, which may result in abdominal pain and/or peritonitis. If peritonitis occurs, treat with appropriate therapy.

Encapsulating peritoneal sclerosis (EPS), sometimes fatal, is a complication of peritoneal dialysis therapy.

5.3 Lactic Acidosis

Monitor patients with conditions known to increase the risk of lactic acidosis [e.g., severe hypotension or sepsis that can be associated with acute kidney failure, inborn errors of metabolism, treatment with drugs such as nucleoside/nucleotide reverse transcriptase inhibitors (NRTIs)] for lactic acidosis before the start of treatment and during treatment with DELFLEX.

Solutions containing the lactate ion should be used with great care in patients with metabolic or respiratory alkalosis. Lactate should be administered with great care in those conditions in which there is an increased level or an impaired utilization of this ion, such as severe hepatic insufficiency.

5.4 Over Infusion

Over infusion of peritoneal dialysis solution volume into the peritoneal cavity may be characterized by abdominal distention, feeling of fullness and/or shortness of breath. Drain the peritoneal dialysis solution from the peritoneal cavity to treat over infusion.

ADVERSE REACTIONS 6.

Solution related adverse reactions may include peritonitis, catheter site infection, electrolyte and fluid imbalances, hypovolemia, hypervolemia, hypertension, hypotension, disequilibrium syndrome, muscle cramping, abdominal pain, abdominal distension, and abdominal discomfort.

USE IN SPECIFIC POPULATIONS 8.

8.1 Pregnancy

Risk Summary

DELFLEX solutions consist of electrolytes, lactate, and bicarbonate at physiological levels, and glucose to facilitate ultrafiltration. While there are no adequate and well controlled studies in pregnant women, appropriate administration of DELFLEX with monitoring of fluid, electrolyte, acidbase and glucose balance, is not expected to cause fetal harm. Animal reproduction studies have not been conducted with DELFLEX.

The estimated background risk of major birth defects and miscarriage for the

indicated population are unknown. All pregnancies have a background risk of birth defect, loss or other adverse outcomes. In the U.S. general population, the estimated background risk of major birth defects and miscarriage in clinically recognized pregnancies is 2 to 4% and 15 to 20%, respectively.

Ionic Concentration

8.2 Lactation

Risk Summary

The components of DELFLEX solutions are excreted in human milk. Appropriate administration of DELFEX solutions with monitoring of fluid. electrolyte, acid-base and glucose balance, is not expected to harm a nursing

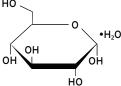
8.4 Pediatric Use

Safety and effectiveness in pediatric patients have not been established.

DESCRIPTION

The DELFLEX® peritoneal dialysis solutions (standard and low magnesium/ low calcium) are sterile, non-pyrogenic formulations of dextrose and electrolytes in water for injection, USP, for use in peritoneal dialysis. These solutions do not contain antimicrobial agents or additional buffers. Composition, calculated osmolarity, pH, and ionic concentrations are shown in Table 2.

Dextrose, USP, is chemically designated D-glucose monohydrate (C₆H₁₂O₆•H₂O) a hexose sugar freely soluble in water. The structural formula is shown here:



Calcium chloride, USP, is chemically designated calcium chloride dihydrate (CaCl₂•2H₂O) white fragments or granules freely soluble in water.

Magnesium chloride, USP, is chemically designated magnesium chloride hexahydrate (MgCl₂ •6H₂O) colorless flakes or crystals very soluble in water.

Sodium lactate solution, USP, is chemically designated (CH₃CH(OH)COONa), a 60% aqueous solution miscible in water.

Sodium chloride, USP, is chemically designated (NaCl), a white, crystalline compound freely soluble in water.

Water for injection, USP, is chemically designated (H2O).

Hydrochloric Acid or Sodium Hydroxide may be added for pH adjustment. pH is 5.5 ± 0.5 .

Exposure to temperatures above 25°C (77°F) during transport and storage will lead to minor losses in moisture content. Higher temperatures lead to greater losses. It is unlikely that these minor losses will lead to clinically significant changes within the expiration period. Since the inner bag is compounded from flexible plastic, water may permeate from the inner bag into the overwrap in quantities insufficient to affect the solution significantly. Solutions in contact with the plastic inner bag can cause certain chemical components of the bag to leach out in very small amounts; however, the safety of the plastic formulation is supported by biological tests for plastic containers.

CLINICAL PHARMACOLOGY 12.

12.1 Mechanism of Action

DELFLEX peritoneal dialysis solutions are hypertonic peritoneal dialysis solutions containing dextrose, a monosaccharide, as the primary osmotic